

# **DIRECT-VENT FIREPLACES**

## Boulevard Linear DVLL60BP

Spec Sheet





#### **GLASS VIEWING AREA**

60" W x 15" H

#### **ACTUAL DIMENSIONS**

73" W x 36 5/16" H x 18 5/8" D

#### **INCLUDES**

- Multi-Function Remote
- Ceramic Glass
- Dimmer Light below floor
- Barrier Screen
- Noncombustible Board for tops/sides

### **REQUIRES**

- Decorative Crushed Glass (3 boxes)
- Liner

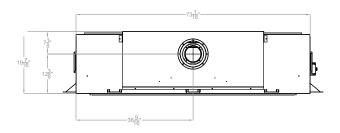
### **TECHNICAL INFORMATION**

- Maximum heat output:
  42,500 BTU (LP), 46,000 BTU (Nat)
- Efficiency Rating:
- 70.73% A. F. U. E.
- 72.60% P4
- Weight: 360 lbs.
- Clearances:
  - Side Wall: 3"
  - Top Stand-Off Bracket: 0"
  - Top Framing Edge: 13"
- Type of Gas: LP or Natural
- Iron Pipe Size: 1/2-inch
- Ignition Systems: Multi-Function
- Vent Size: 5 x 8 inch Top Vent Only

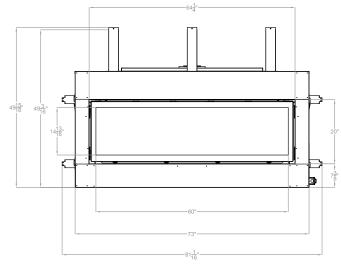
# FIELD INSTALLED ACCESSORIES

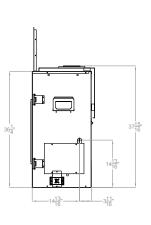
- Logs: 7-piece log set, 11 rocks, 5 SS Coils
- Liners: Black Porcelain, Bronze Ridgeback
- Decorative Fronts:
  - Forged Iron Covers fireplae face
     Front 1-inch conceals tile edges
     at the fireplace opening
- Brushed Nickel Covers glass frame only
- Decorative Media:
  - Crushed Glass or 1/2-inch Droplets

## **DVLL60BP**

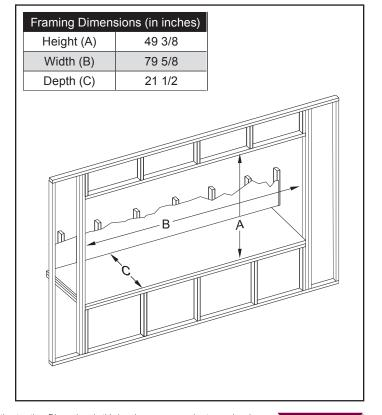








Clearance to Combustibles (in inches)	
Back	See Diagram Below
Side	3
Floor	0
Top Stand-off	0
Top Framing Edge	13
SEE MANTEL CHART FOR MINIMUM HEIGH OF MY HEIGH UNIT OPENING NON- BOAR	T STAND-OFF 13° MIN. 13° (76mm) HEIGHT ABOVE TOP OF FIRE
NOTE: COMBUSTIBLE MATERIALS	ALLOWED IN SHACED AREA



Empire is committed to continuous product improvement; specifications are subject to change without notice. Dimensions in this brochure are approximate; read and follow the framing dimensions in the owners manual supplied with your Empire product. Flame size, shape, and color will vary from photos. Our mantels feature natural veneers and hand-rubbed finishes - wood grain and color will vary. Adjust light levels and use "natural light" incandescent bulbs to enhance the dramatic look for your wooden mantel.

Member of the following industry associations:









This appliance is design-certified to the ANSI standard by:







**SINCE 1932** 

Empire Comfort Systems Inc. 918 Freeburg Ave. Belleville, IL 62220-2623 info@empirecomfort.com 01/18