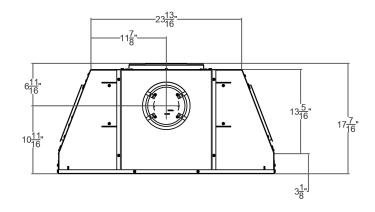
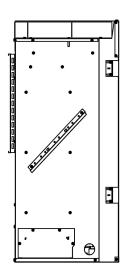


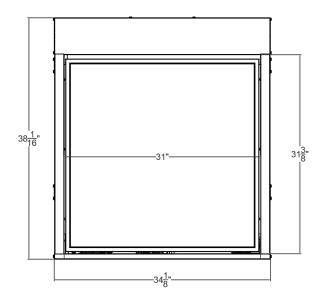
## DIRECT-VENTFIREPLACES Tahoe Clean-Face Premium DVCP32BP Spec Sheet

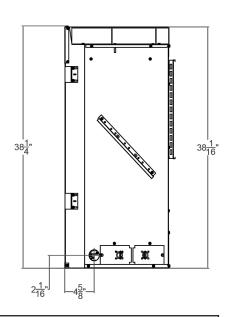


## DVCP32BP

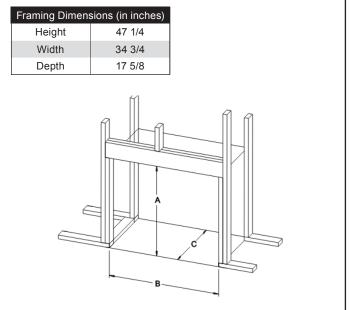








Clearance to Co	mbustibles (in inches)	
Back	0 (0 mm)	
Side	0 (0 mm)	
Floor	0 (0 mm)	
Top Framing Edge	See Below	
	SEE MANTLE CHART FOR MAXIMUM MANTEL DEPTH  FINISHED WALL (COMBUSTIBLE)  SEE MANTEL CHART FOR MINIMUM HEIGHT OF MANTLE ABOVE UNIT  FINISHED WALL (NON-COMBUSTIBLE)  (NON-COMBUSTIBLE)  SCREW HEAD	



Empire is committed to continuous product improvement; specifications are subject to change without notice. Dimensions in this brochure are approximate; read and follow the framing dimensions in the owners manual supplied with your Empire product. Flame size, shape, and color will vary from photos. Our mantels feature natural veneers and hand-rubbed finishes - wood grain and color will vary. Adjust light levels and use "natural light" incandescent bulbs to enhance the dramatic look for your wooden mantel.

Member of the following industry associations:









This appliance is design-certified to the ANSI standard by:







**SINCE 1932** Empire Comfort Systems Inc. 918 Freeburg Ave. Belleville, IL 62220-2623 info@empirecomfort.com 01/18