

# DIRECT-VENT FIREPLACES

## **Boulevard Linear DVTL41BP**

Spec Sheet



#### **GLASS VIEWING AREA**

41" W x 13" H

#### **ACTUAL DIMENSIONS**

51 1/16" W x 24 1/4" H x 15 13/16" D

#### **INCLUDES**

- Variable Remote Control
- Ceramic Glass
- White Dimmer Light below floor

#### **REQUIRES**

- Decorative Front with Fireplace Barrier Screen
- Log Set

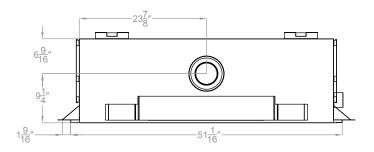
#### **TECHNICAL INFORMATION**

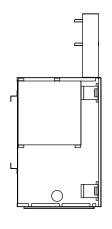
- Maximum heat output: 31,500 BTU (LP), 34,500 BTU (Nat)
- Efficiency Rating:
  - -68.28% A. F. U. E.
  - 57.90% P4
- Weight: 263 lbs.
- Clearances
  - Side Wall: 3 1/8"
  - Top Stand-Off: 12"
  - Top Framing Edge: 12"
- Type of Gas: LP or Natural
- Iron Pipe Size: 1/2-inch
- Ignition Systems: Intermittent Pilot
- Vent Size: 4 x 6 inch, Top Vent Only

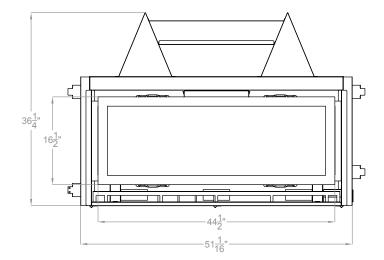
## FIELD INSTALLED ACCESSORIES

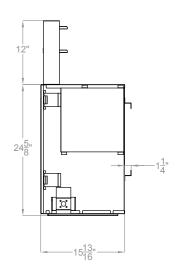
- Log Set:
  - 5-piece Ceramic Fiber Charred log set
  - 5-piece Ceramic Fiber Driftwood log set
- Liner: Black Porcelain
- Blower
- Decorative Fronts with Barrier Screen:
   2-in. Matte Black, 4-in. Matte Black
   Tidewater Hammered Pewter,
   Matte Black

## DVTL41BP

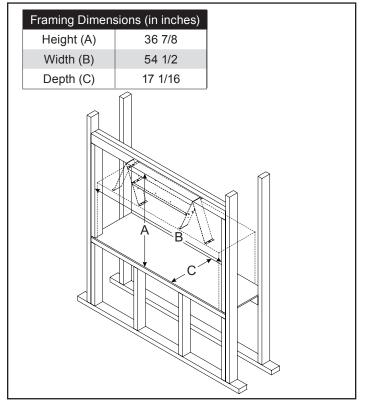








Clearance to Combustibles (in inches)	
Back	1 1/4 (32mm)
Side	3 1/8 (79mm)
Floor	0
Top Stand-off	12 (305mm)
Top Framing Edge	13
Min. Height from top of Fireplace	46 3/4 (1.17m)
Opening to Ceiling	
HEADER RECOMMENDATION: USE DOUBLE HEADER OR PLACE HEADER VERTICALLY  SEE MANTEL CHART FOR MAXIMUM MANTLE DEPTH AND HEIGHT  STANDOFF 12" (305mm) HEIGHT ABOUT TOP OF FIREPLACE  NON-COMBUSTIBLE FINISHED WALL FIRST 13-1/2" (343mm)	3°(76mm) 4 57-3/4° (146,7cm) MINIMUM



Empire is committed to continuous product improvement; specifications are subject to change without notice. Dimensions in this brochure are approximate; read and follow the framing dimensions in the owners manual supplied with your Empire product. Flame size, shape, and color will vary from photos. Our mantels feature natural veneers and hand-rubbed finishes – wood grain and color will vary. Adjust light levels and use "natural light" incandescent bulbs to enhance the dramatic look for your wooden mantel.

Member of the following industry associations:









This appliance is design-certified to the ANSI standard by:





SINCE 1932
Empire Comfort Systems Inc.
918 Freeburg Ave.
Belleville, IL 62220-2623
info@empirecomfort.com
01/18