

VENT-FREE INSERTS

Innsbrook VFP20IN

Spec Sheet



ACTUAL DIMENSIONS

28" W x 19 3/4" H x 14 1/2" D

INCLUDES

- Log Set
- Banded Ceramic Brick Liner
- Blower

REQUIRES

• Insert Surround

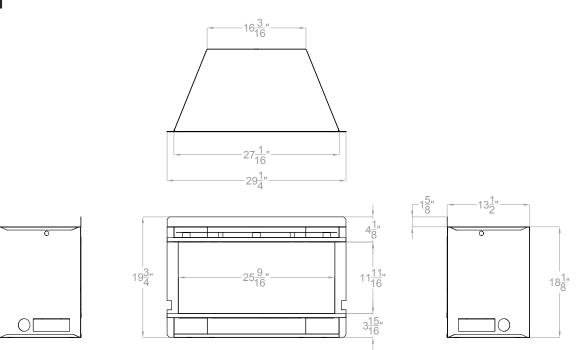
TECHNICAL INFORMATION

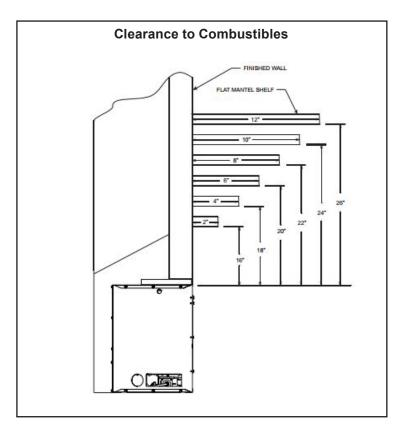
- Weight: 59 lbs.
- 20,000 BTU (LP, Nat)
- Ignition System: Intremittent Pilot, Millivolt, Thermostat Control

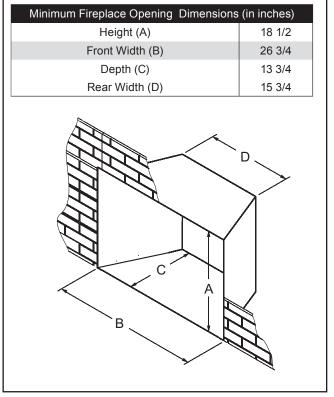
FIELD INSTALLED ACCESSORIES

- Control Options
- Insert Front or Surround (required)
- Custom Surrounds
- Decorative Louvers: Mission or Arch, Hammered Pewter or Matte Black

VFP20IN







Empire is committed to continuous product improvement; specifications are subject to change without notice. Dimensions in this brochure are approximate; read and follow the framing dimensions in the owners manual supplied with your Empire product. Flame size, shape, and color will vary from photos. Our mantels feature natural veneers and hand-rubbed finishes - wood grain and color will vary. Adjust light levels and use "natural light" incandescent bulbs to enhance the dramatic look for your


Member of the following industry associations:



















Empire Comfort Systems Inc. 918 Freeburg Ave. Belleville, IL 62220-2623 info@empirecomfort.com