

VENT-FREE FIREBOX

Breckenridge Peninsula VFP36PB

Spec Sheet



ACTUAL DIMENSIONS

39" W x 41 1/8" H x 24" D

INCLUDES

- Junction Box
- Standard Hood
- Banded Brick Liner

REQUIRES

- Burner
- Log Set
- Extended Hoods for installation where the firebox surround materials are thicker that 1-inch

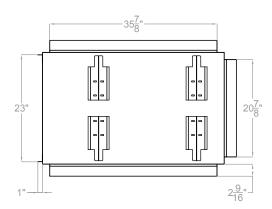
TECHNICAL INFORMATION

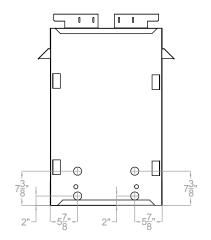
- Weight: 127 lbs.
- Flush Front, Louver

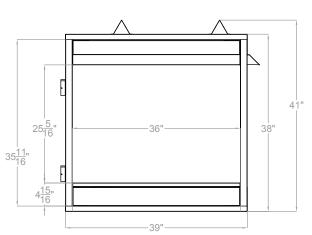
FIELD INSTALLED ACCESSORIES

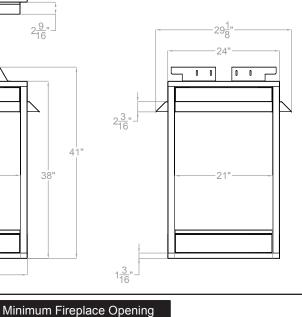
- Liners: Black Porcelain, Stainless Steel
- Ember Kit
- Blower
- Fresh Air Kit
- Light Kit with Dimmer Control
- Decorative Hood: Hammered Pewter, Matte Black, Stainless Steel,
- Decorative Arch Door Set: Mission Arch or regular Arch in Hammered Pewter or Matte Black
- Outer Steel Frame: Hammered Pewter or Matte Black
- Standard Peninsula Mantel

VFP36PB

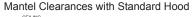


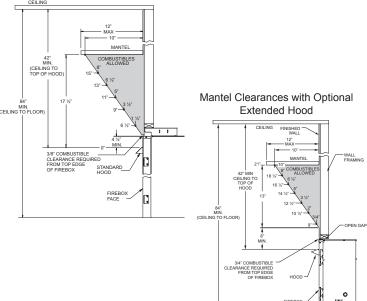






Clearance to Combustibles





Height (A)	41 1/2	
Width (B)	39	
Depth (C)	23	
	9	ſſ
ſ	/m-a-	
	A	
	1	
	1	
	A	
	A	
	A	

Empire is committed to continuous product improvement; specifications are subject to change without notice. Dimensions in this brochure are approximate; read and follow the framing dimensions in the owners manual supplied with your Empire product. Flame size, shape, and color will vary from photos. Our mantels feature natural veneers and hand-rubbed finishes - wood grain and color will vary. Adjust light levels and use "natural light" incandescent bulbs to enhance the dramatic look for your wooden mantel.

Member of the following industry associations:









This appliance is design-certified to the ANSI standard by:









SINCE 1932

Empire Comfort Systems Inc. 918 Freeburg Ave. Belleville, IL 62220-2623 info@empirecomfort.com 101/18