

VENT-FREE FIREPLACES

Boulevard Linear VFLL60FP

Spec Sheet



ACTUAL DIMENSIONS

64 3/4" W x 22 1/4" H x 11 3/4" D

INCLUDES

- LED Lighting
- Thermostat Variable Remote Control
- In-Wall Lighting control module and battery back-up module with stainless switch cover

REQUIRES

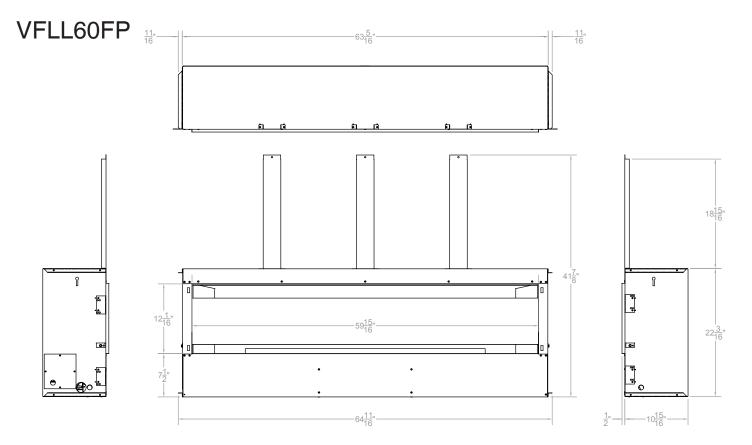
• Decorative Crushed Glass

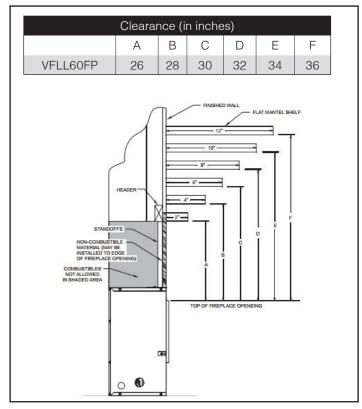
TECHNICAL INFORMATION

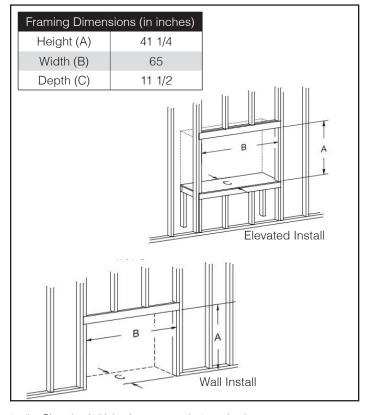
- Maximum heat output: 38,500 BTU (LP) 40,000 (Nat)
- Weight:248 lbs.
- Type of Gas: LP or Natural
- Iron Pipe Size: 1/2-inch
- Ignition Systems: Intermittent Pilot

FIELD INSTALLED ACCESSORIES

- 6-piece Driftwood log set
- Decorative Media
- Decorative Fronts: Beveled Matte Black, Beveled Brushed Nickel







Empire is committed to continuous product improvement; specifications are subject to change without notice. Dimensions in this brochure are approximate; read and follow the framing dimensions in the owners manual supplied with your Empire product. Flame size, shape, and color will vary from photos. Our mantels feature natural veneers and hand-rubbed finishes – wood grain and color will vary. Adjust light levels and use "natural light" incandescent bulbs to enhance the dramatic look for your wooden mantel.

Member of the following industry associations:









This appliance is design-certified to the ANSI standard by:







Empire Comfort Systems Inc. 918 Freeburg Ave. Belleville, IL 62220-2623 info@empirecomfort.com 01/18