

# OUTDOOR FIRE PIT

### Outdoor Linear OL60TP

Spec Sheet



#### **ACTUAL DIMENSIONS**

65" W x 7 3/8" H x 23 7/8" D

#### **INCLUDES**

- Manual Electronic Ignition with AA batterv
- 3-Stage Manually Variable Flame
- OL60TP18 includes Multi-color LED Lighting

#### **REQUIRES**

• Decorative Crushed Glass

### TECHNICAL INFORMATION

- Maximum heat output: 65,000 BTU (LP or Natural)
- Weight: 140 lbs.
- Clearances:

Side (Left & Right): 0"

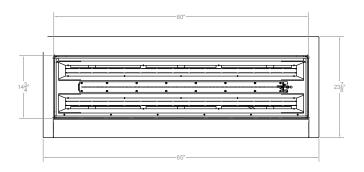
Bottom: 0" Front & Rear: 0"

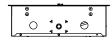
- Type of Gas: LP or Natural
- Use 3/8-inch male flare connection

# FIELD INSTALLED ACCESSORIES

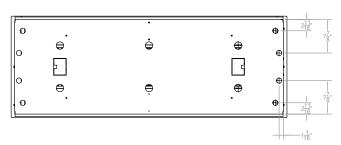
- Stainless Steel Tilt-out LP Tank Door
- Stainless Steel register kit (2 registers for island ventilation)
- Stainless Steel Drain Tray
- Weather Door
- Wind Deflector Glass
- Decorative Media

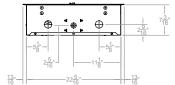
### **OL60TP**

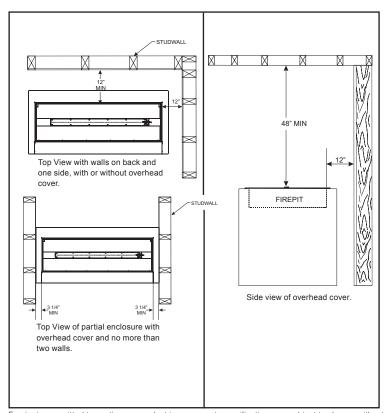


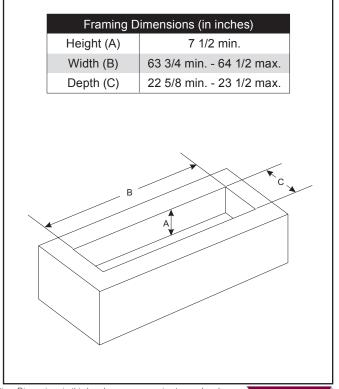












Empire is committed to continuous product improvement; specifications are subject to change without notice. Dimensions in this brochure are approximate; read and follow the framing dimensions in the owners manual supplied with your Empire product. Flame size, shape, and color will vary from photos. Our mantels feature natural veneers and hand-rubbed finishes – wood grain and color will vary. Adjust light levels and use "natural light" incandescent bulbs to enhance the dramatic look for your wooden mantel.

EMPIRE COMFORT SYSTEMS

Member of the following industry associations:









This appliance is design-certified to the ANSI standard by:





SINCE 1932
Empire Comfort Systems Inc.
918 Freeburg Ave.
Belleville, IL 62220-2623
info@empirecomfort.com
01/18