
# **PRODUCT SPECIFICATIONS**

# AVFL42(N/P)TSC Artisan Vent Free Fireplace System







# **ACTUAL DIMENSIONS**

Actual size: 28"H x 43"W x 13"D

(711 mm x 1092 mm x 330 mm)

Viewing area:  $37\% \times 13\% H$ , 501 in<sup>2</sup>

 $(951 \text{ mm} \times 340 \text{ mm}, 3234 \text{ cm}^2)$ 

## STANDARD FEATURES

- Vent free gas fireplace with louverless flush face and sleek, modern styling
- Porcelain black liner kit standard
- Contemporary glass kit standard
- Mesh screen glass cover standard
- Total Signature Command® system
- Easy front access controls
- Junction box included
- $\bullet$  Nailing tabs for 1/2" (12.7 mm) and 5/8" (15.9 mm)
- 18" flex line with shutoff valve

## FIELD INSTALLED OPTIONAL ACCESSORIES

- Fireglass colors include Onyx, Sapphire, and Bronze
- Iceberg glass kit available in Diamond, Sesame, and Kentucky Blue
- Driftwood log set
- Stone kit
- · Rope lighting kit
- Stainless or Textured Black face

### TECHNICAL SPECIFICATIONS

BTU Input: 37,000 - 24,500 natural gas

36,000 - 28,500 liquid propane

Ignition System: Total Signature Command Gas Type: Natural gas or liquid propane

Gas Line: 18" (473 mm) flex line w/shut off 1/2" (12.7 mm) FPT

# CLEARANCE TO COMBUSTIBLES

Fireplace: O" clearance to standoffs on all sides Fireplace opening to celing: 36" (1 m) to combustibles

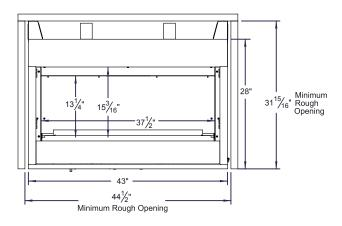
Firebox opening to wall: 6" (152 mm)

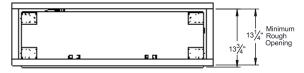
# **PRODUCT SPECIFICATIONS**

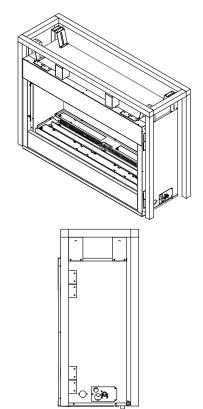
# AVFL42(N/P)TSC Artisan Vent Free Fireplace System



## FRAMING DIMENSIONS

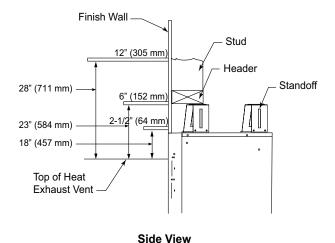






# MANTEL CLEARANCES

NOTE: The combustible area above the facing must not protrude more than 3/4" (19 mm) from the facing. If it does, it is considered a mantel and must meet the mantel requirements listed here.



A Brand of Vermont Castings Group 149 Cleveland Drive, Paris, Kentucky 40361

www.monessenhearth.com



To avoid personal injury or property damage, the product described by this brochure must be installed, operated and maintained in strict compliance with the instructions packaged with the product and all applicable building or fire codes. Contact local building or fire officials about restrictions and installation inspection requirements. All photographs and drawings on this brochure are for illustrative purposes only and are not intended for, nor should they be used as a substitute for the instructions packaged with the unit. Appearance and specifications of the product are subject to change without notice. ©2014 Vermont Castings Group 0214v1