WCT4820WS

EPA Wood Burning Fireplaces Specifications

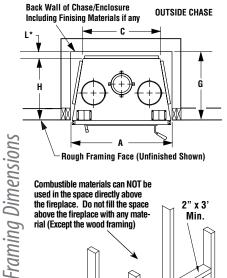
Cat.#	Model	Description		
F1793	WCT4820WS	EPA Wood-Burning fireplace		
PRODUCT REFERENCE INFORMATION				

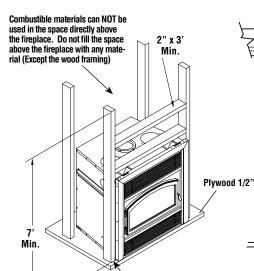
PRODUCT REFERENCE INFORMATION		
Weight	385 lbs	
Height	36"	
Width	36"	
Depth	24-1/2"	
Firebox W x H x D measured in front	22" x 11- 3/4" x 12"	
Chimney weight ASHT* (6" dia)	6.25 lb/ft.	
Chimney weight AC* (6" dia)	3.25 lb/ft.	
Chimney weight S2100+* (6" dia)	10.8 lb/ft.	

*Available from Security Chimneys™

FRAMING DIMENSIONS Fireplace Opening Width			
A	36-3/8"	924 mm	
В	37"	940 mm	
C	30-1/8"	765 mm	
D	13-1/2"	343 mm	
E	77"	1956 mm	
F	38-1/2"	978 mm	
G	*24-1/2"	603 mm	
J	54-7/16"	1383 mm	

Total depth is 25 inches including the back spacer minus 1/2 inch for drywall to be flush with the facing.



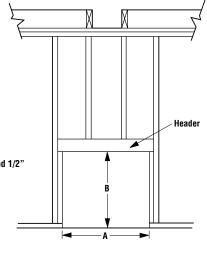


Rough Framing Face

(dimension includes finish

material inside framing, if any)

Corner Installation 19-3/32 20-1/2"



Notes

Diagrams, illustrations and photographs are not to scale -consult installation instructions. Product designs, materials, dimensions, specifications, colors and prices are subject to change or discontinuance without notice

All framing dimensions calculated for 1/2" dry wall at the fireplace face. If sheathing the chase or finishing with other thickness materials, calculations will need to be made

* The fireplace must not be in contact with any insulation or loose filling material. Cover the insulation with drywall panels around the fireplace.

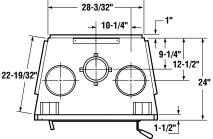
Intertek

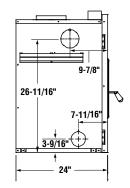
Listing Information

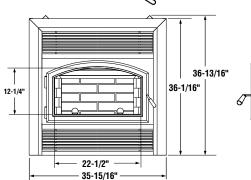
Fireplace Dimensions

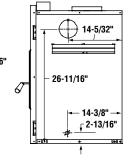
These fireplaces have been tested and listed by ITS - Listing mark, Warnock Hersey to ULC-S610 & UL-127.

Report No. 3011202 EPA Cert. No. 537









PARTS REQUIRED

6" diameter chimney * Model ASHT, S-2100+, HT6000+, HT6103+
 *or AC manufactured by Security Chimneys
International only, including:
 * Chimney lengths
 * Elbows (where necessary)
 * Associated components as per
 installation instructions manual

- Decorative Door Required (Order Separately)
- Available in black, gold or brushed nickel Outside air kit (Included)

OPTIONAL EQUIPMENT

Additional Equipment

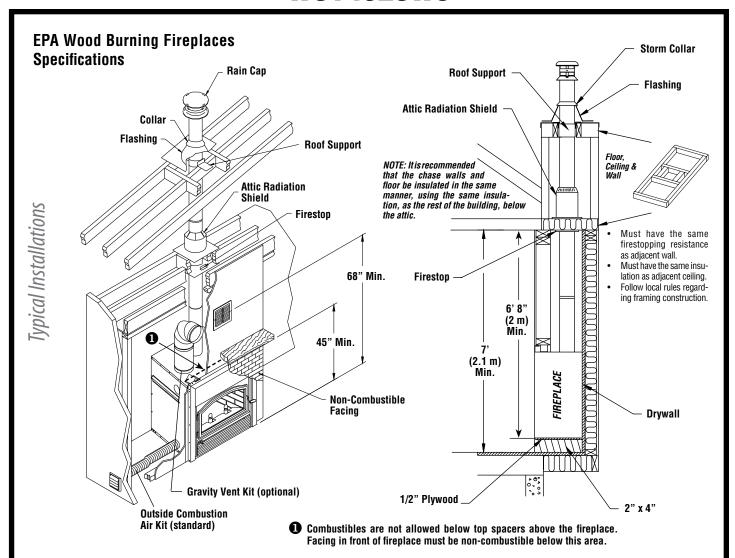
- - AC Chimney Adaptor*
 (required if using AC Chimney)
 AC chimney outside air kit
 Gravity venting system
 Panel for clean face option
 (only with gravity venting system)

 - Rigid firescreen UZY5 Fireplace Blower Kit VRUW Blower Speed Control

*Available from Security Chimneys™



P/N 900164-00 REV. NC 12/2013



CLEARANCE TO COMBUSTIBLES

The following clearances meet the minimum requirements for a safe installation:

Side wall: 17" (324 mm) measured from the fireplace side.

 $\textbf{Ceiling: } 6^{\circ} \ 8^{\circ} \ \ (2032 \ \text{mm})$ measured from the base of the fireplace.

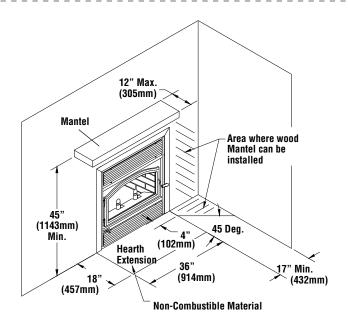
Fireplace enclosure:

Bottom: 0"
Side: 0" to spacer
Back: 0" to spacer

Top: Do not fill the space above the fireplace with any material (Except the wood framing)

Chimney: 2" (50 mm)

Mantel: 45" (1143 mm) measured from the base of the fireplace



Printed in U.S.A. © 2013 IHP LLC **P/N 900164-00 REV. NC 12/2013**

