

A family of premium vent-free fireboxes with large viewing areas and features that provide a distinctive focal point in any room.



FEATURED VRT4550 with White Stacked brick and VFGT log set.

# **EXCLUSIVE FEATURES**

- ∮ 30" expansive tall opening on all models
- Durable powder-coat finish creates scratch-resistant surfaces and carefree handling
- Full length nailing flanges for easier installation
- Fully insulated fireplace for trouble free operation in colder climates
- ♦ Warm Red or White interior refractory panels available in stacked or herringbone design
- Outside air ready
- ♠ Available in 36", 42" and 50" models
- 4 20 year limited warranty



**FEATURED** VRT4542 with Warm Red Herringbone brick and VFGT log set.

# **INTERIOR LINER OPTIONS**

## (Required)

Choose from Warm Red or White Stacked and Herringbone patterned brick to complement your decor.



Warm Red Stacked



Warm Red Herringbone



White Stacked



White Herringbone

# **INTERIOR LOG OPTIONS**

## (Optional)

Choose from three log sets to complement your decor.



VFGT Series

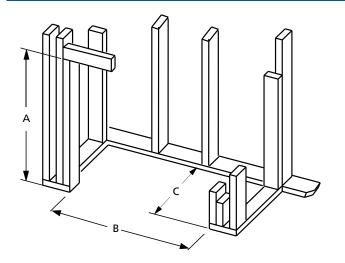


LTF Series



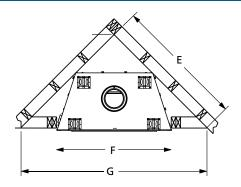
LBG Series

#### **FLAT WALL FRAMING SPECIFICATIONS**



	36"	42"	50"	
Α	54-3/5"	54-3/5"	54-3/5"	
В	45-3/8"	51-3/8"	59-3/8"	
С	28-1/4"	30-1/8"	30-1/8"	

#### **CORNER FRAMING SPECIFICATIONS**



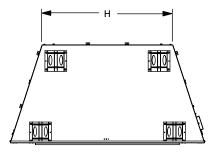
	36"	42"	50"	
E	61"	65"	71"	
F	45-3/8"	51-3/8"	59-3/8"	
G	86-1/2"	92"	100"	

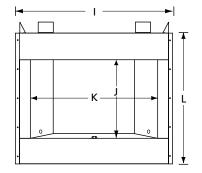
#### IMPORTANT NOTES:

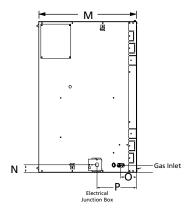
As with any heating appliance, fireplace or stove, this appliance is extremely hot during operation. Read and understand all operating instructions before using this appliance. For further information, consult your dealer. Local conditions, such as elevation, wind, vent configuration and choice of fuel will affect overall appearance of the fire and heating performance. Performance can also vary with home design and insulation, climate, condition and type of fuel used, appliance location, burn rate, accessories chosen, chimney installation and how the appliance is operated.

Diagrams, illustrations and photographs are not to scale—consult installation instructions. Product designs, materials, dimensions, specifications, colors and prices are subject to change or discontinuance without notice.

## **APPLIANCE SPECIFICATIONS**







	36"	42"	50"	
Н	29"	30-5/8"	38-5/16"	
I	45-1/8"	51-1/8"	59-1/8"	
J	11-1/8"	11-1/8"	11-1/8"	
K	54-1/2"	54-1/2"	54-1/2"	
L	36"	42"	50"	
М	30"	30"	30"	
N	50"	50"	50"	
0	19"	21-3/4"	21-3/4"	
P	9-7/16"	9-7/16"	9-7/16"	
Q	8-3/4"	8-3/4"	8-3/4"	
R	13"	13"	13"	







Visit us online



