

Active, roaring fire, dramatic log set and a black interior combine to deliver the convenience of gas with realistic fire and ambiance.

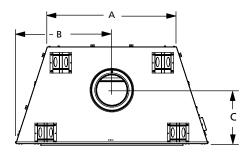
FEATURES

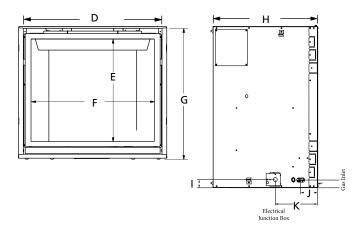
- Active flame provides for the ultimate in ambiance
- Black Interior
- Detailed, split oak logs fill the firebox, offering one of the best log presentations in it's class
- Fixed wood-burning style door panel
- √ Uses 4" B-Vent
- Textured powder-coat finish
- 4 20 year limited warranty

INTERIOR LINER



BLACK INTERIOR





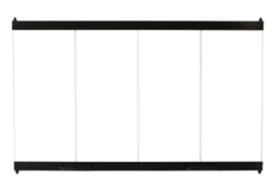
	36"
Α	25"
В	18"
С	18"
D	38"
E	19-1/2"
F	36-1/4"
G	36-3/4"
Н	15-3/8"
1	2-1/2"
J	8"
K	4-1/2"

IMPORTANT NOTES:

As with any heating appliance, fireplace or stove, this appliance is extremely hot during operation. Read and understand all operating instructions before using this appliance. For further information, consult your dealer.

Local conditions, such as elevation, wind, vent configuration and choice of fuel will affect overall appearance of the fire and heating performance. Performance can also vary with home design and insulation, climate, condition and type of fuel used, appliance location, burn rate, accessories chosen, chimney installation and how the appliance is operated.

Diagrams, illustrations and photographs are not to scale—consult installation instructions. Product designs, materials, dimensions, specifications, colors and prices are subject to change or discontinuance without notice.



Standard Fixed Glass Doors



OPTIONAL ACCESSORIES

- A. Remote Controls
- B. Fan Kits
- C. Outside Air Kits
- D. Perimeter Trim Kits

- FDA	A HIATA		CATIC	MIC
FRA	willia	SPI	 74 H	IIV.S

	36"
WIDTH	36-1/4"
HEIGHT	36"
DEPTH	14-3/4"

FIREPLACE EFFICIENCIES

MODEL	FUEL	BTU/HR
BCT2536	NG	18,000
BCT2536	LP	18,000





© 2014 Innovative Hearth Products





