VRE3200 36/42

OUTDOOR DECORATIVE GAS FIREPLACE

R

* Increase Framing Height By 3/4"

When Using Optional Drain Pan

LIVING SPACE

Header

Opening	VRE3236	VRE3242
Α	42-3/4" (1086)	48-3/4" (1238)
В	46-1/2" (1181)	46-1/2" (1181)
C	23-5/8" (600)	29-5/8" (753)
D	11-1/4" (286)	14-1/4" (362)
E	63-1/2" (1613)	69-1/2" (1765)
F	31-3/4" (807)	34-3/4" (883)
G	20-1/2"(521)	20-1/2"(521)
Н	44-1/4" (1124)	49-1/8" (1248)

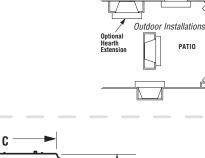
These appliances comply with National Safety Standards and are tested by PFS Corporation (Report No. 14-020) and listed by ANSI Z21.97 (2017) in USA and to CSA 2.41 (2017) in Canada, as outdoor gas fireplaces.



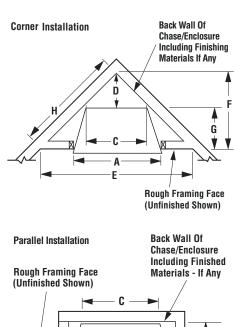
HH

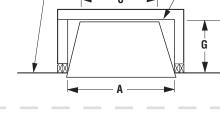
Top View

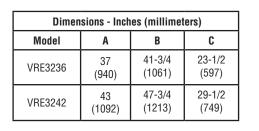
HH



20 (508)







Top Stand-Off Spacers (4 places) 1 (25) 7-1/16 Top of Firebox (179) 5 Opening (127) 41-5/16 28-1/2 (1049) (724) Gas Line Access -(Both Sides) 34-1/4 (870) Bottom of Firebox Opening 1-3/4 2 t (51) 5-3/4 (146) 5-3/4 (146) 4-3/8 (111) -1 8-1/4 (210) A 11-15/16 B Left Side Gas Inlet (303) **Right Side View** Front View Page 1 of 2 P/N 900990-01 REV. A 06/2019

Framing Dimensions

Listing Information

Fireplace Specifications

VRE3200 36/42

