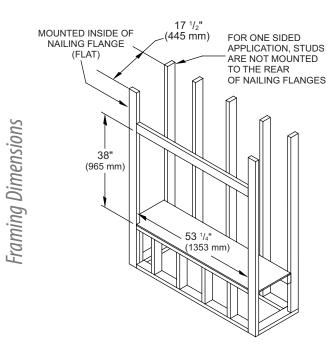
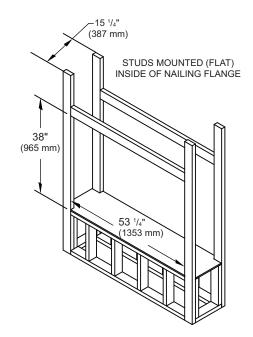
## **DRL4543 SERIES**

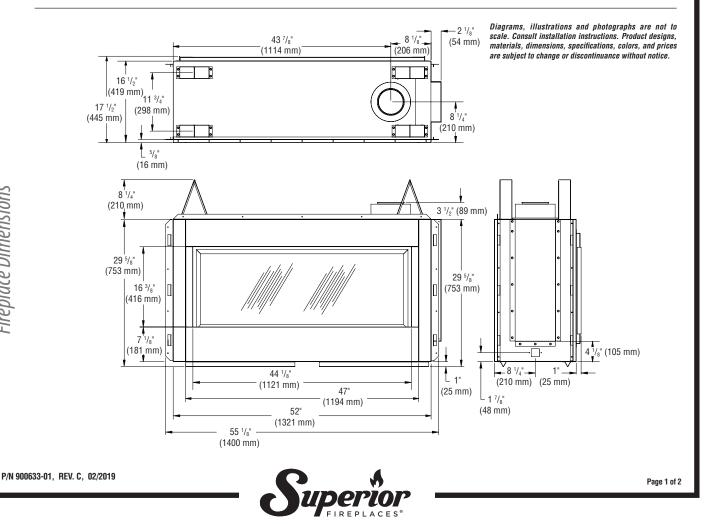
### **DIRECT-VENT FIREPLACES**



Framing Dimensions for One Sided Application



Framing Dimensions for See-Thru Application



Fireplace Dimensions

# **DRL4543 SERIES**



isting

Listed by PFS Corporation to - ANSI Z21.50/CSA 2.22 standard as vented gas fireplace and applicable sections of Z21.97 standard for outdoor decorative gas appliance (When installed as a seethru unit using outdoor kit model LDSTO).

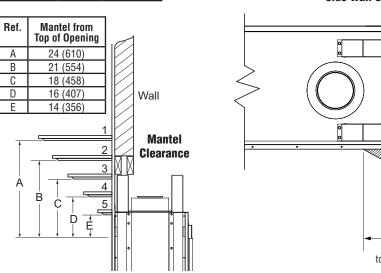
Cat. No.	Model	Weight	Cu. Ft.
F1262	DRL4543TEN	296 lb.	24.5
F1263	DRL4543TEP	296 lb.	24.5

Minimum clearances to combustibles for the fireplace are as follows:				
*Back and Sides	1"	26 mm		
Perpendicular Walls	8"	203 mm		
Floor (from bottom of fireplace)	0"	0 mm		
Ceiling (from bottom of fireplace)	63"	1601 mm		
Top of Standoffs	0"	0 mm		

\*For back and sides of fireplace, do not pack with insulation or other materials.

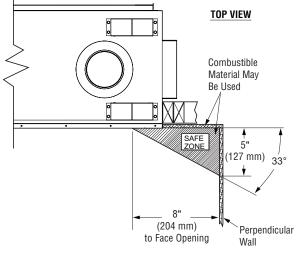
#### **Hearth Extension**

A hearth extension is not required with this fireplace. Any hearth extension used is for appearance only and does not have to conform to standard hearth extension installation requirements.

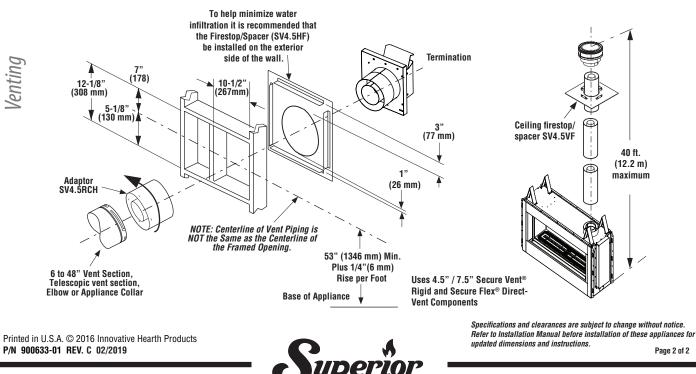


**Horizontal Termination Installation** 

### **Side Wall Clearance**



#### Vertical Termination Installation



Product Info

Clearances

Ref.

1 2

3.

4.

5.

Mantel

Depth

12 (305)

9 (229)

6 (152)

4 (102)

2 (51)