FIREPLACES







AVAILABLE NOW



CINEMA SERIES **ELECTRIC FIREPLACES**

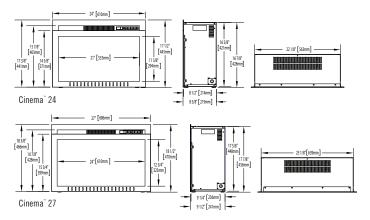


Cinema Series Electric Fireplaces

Napoleon's new Cinema Series electric fireplaces are available in three different sizes, a 24", 27" and 29" and are perfect for those wanting an aesthetically pleasing focal point in their room without the need for venting. The Cinema Series electric fireplaces feature four different flame and ember bed settings as well as five different NIGHT LIGHT settings so you can create a customized feel to any room, depending on the day. Perfect for a built-in installation or can also be ordered with the Essential mantel package option for a functional and beautiful piece of decor.

Product Features

- 5.100 BTU's and 1.500 Watts
- Can be plugged in or hardwired 120V
- Realistic molded log set and ember bed slowly die out when turned off for an authentic fireplace experience
- Adjustable flame and ember light control
- Temperature control through four heat settings
- Timer for up to six hours
- Convenient remote control
- Side brick detail (Cinema 29 only)
- Exclusive NIGHT LIGHT" settings (white, blue, orange and circulating) (Cinema 27 & 29 only)









Cinema² 29

Cinema²⁷

Features/Options/Accessories





Realistic logs and ember bed

Brick Panel Detail *Cinema~ 29 Only

Remote Control



Bailey Mantel Package Cinema" 24





Adele Mantel Package Cinema[®] 27

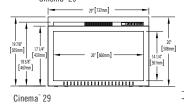
Foley Mantel Package Cinema 27



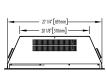


Canterbury Mantel Package Cinema 29

Braxton Mantel Package Cinema 29







	Name	Product Code	BTU's (Input)	Watts	Voltage	Amps	Height	Front Width	Depth	Glass Size	
										Height	Width
Ci	nema˜ 24	NEFB24H-3A	5,100	1,500	120V AC	15	17 1/2"	24"	8 5/8"	11 5/8"	21"
Ci	nema ̃ 27	NEFB27H-3A	5,100	1,500	120V AC	15	18 1/2"	27"	9 1/2"	12 3/4"	24"
Ci	nema˜ 29	NEFB29H-3A	5,100	1,500	120V AC	15	20"	29"	9 1/2"	14 1/4"	26"

Certified under Canadian and American National Standards

Figures may vary with individual conditions such as floor plan layout, insulation value/heat loss of the house and geographical location.

napoleonfireplaces.com

Consult your owner's manual for complete installation instructions, accurate framing dimensions and proper clearances to combustible material. Check all local and national building codes and gas regulations. All specifications are subject to change without prior notice due to on-going product improvements. Products may not be exactly as shown. Napoleon* is a registered trademark of Wolf Steel Ltd. © Wolf Steel Ltd.















Authorized Dealer