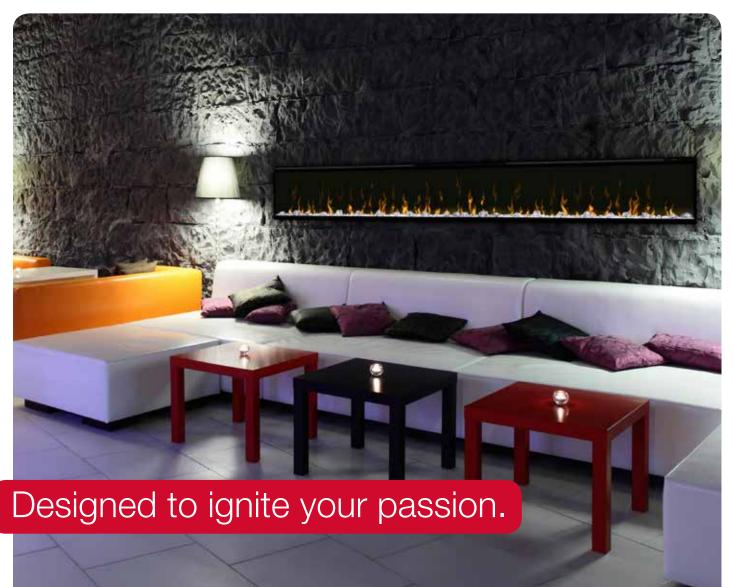
## **Complex**<sup>®</sup>

### IgniteXL<sup>™</sup> 100" Linear Electric Fireplace

XLF100




IgniteXL<sup>™</sup> stands apart as more lifelike and visually stunning than anything that came before it. With new, patented flame and heat technology, IgniteXL transforms the look and feel of any room. Installation is simpler and more flexible than ever, making the possibilities almost endless. Enjoy flawless panoramic views that ignite the senses from any angle.



# **Complex**<sup>®</sup>



### **Ignite**XL<sup>™</sup> 100" Linear Electric Fireplace



Accessories



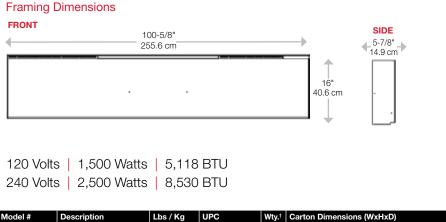
Driftwood and River Rock Accessory Package - 100" | F100DWS-KIT

#### **Color Themes**









240 Volts   2,500 Watts   8,530 BTU								
Model #	Description	Lbs / Kg	UPC	Wty.†	Carton Dimensions (W	Cube		
					Inches	cm	ft <sup>3</sup>	m <sup>3</sup>
XLF100	100" Linear Fireplace	170.4 / 77.3	781052 104594	2 yr.	106-3/8 x 21-1/4 x 12	270.2 x 54.0 x 30.5	15.7	0.44
LF100DWS-KIT	100" Driftwood and River Rock Accessory Kit	7.0/3.17(x2)	781052 104617		34-1/4 x 5-7/8 x 8-1/8 (x2)	87.2 x 14.98 x 20.57 (x2)	0.94	0.02

Specifications, finishes and dimensions are subject to change. †Limited warranty. ©2016 Dimplex North America Limited.

## XI F100

Features

#### Multi-Fire XD<sup>™</sup> Flame Effect A true alternative to gas, the patented Multi-Fire XD™ flame effect accurately reproduces a natural flame. Edge-to-Edge Glass Clean-face design offers flawless panoramic views. Comfort\$aver<sup>™</sup> Heating System h The patented Comfort\$aver\* ceramic heating system warms up to 1000 sq. ft. and uses less energy than the leading guartz infrared heater by automatically adjusting fan speed and heater wattage to safely and precisely match the requirements of the room. **Color Themes** Choose from brilliant color themes or cycle through a range of colors using the custom mode, freezing on the hue of your choice. Media Bed Diamond-like acrylic ice ember bed chunks sparkle with reflected light. Built-in Touch Controls Backlit controls are hidden when not in use. Heat Boost Mr. Delivers timed maximum heat output. **Multi-function Remote** Control 100% of the fireplace features from the comfort of your chair. X Seamless Installation Low-profile design fully recesses in 2"x6" wall construction. Hardwire using 120V or 240V for powerful heating. Year-round Enjoyment Enjoy the ambiance of the flame with or without the heater. Safe Front glass stays cool to the touch.

Dimplex North America Limited | 1367 Industrial Rd., Cambridge ON, Canada N3H 4W3 | 1-800-668-6663 | www.dimplex.com