

Keystone B-Vent Fireplaces Premium (BVP42) and Deluxe (BVD34 & BVD36)

Keystone 42 B-Vent Fireplace in a White Profile Mantel trimmed with Stainless Steel Slat Louvers, Aged Brick Liner and Custom Tile Surround



White Mountain Hearth – The Pinnacle of Efficiency

Keystone Premium 42 Models & Deluxe 34 and 36 Models Standard Features

Keystone B-Vent Fireplaces combine modern technology with traditional venting to create the appearance and performance of a conventional fireplace but with the convenience of gas.

Our B-Vent systems let you prolong the flicker of the flames without overheating your room. The BVD-34 input is 21,000 Btu; the BVD-36 is 25,000 Btu; and the Premium BVP-42 is 30,000 Btu.

The hand-painted ceramic fiber Log Set features large logs, arranged to fill the fireplace and complement the flames.

Our deep Premium 42-inch B-Vent fireplace features our Slope Glaze Burner – the industry standard for great looking flames. Ceramic glazed pellets in the burner tumble and swirl the gas to produce a natural flickering fire.

The Deluxe 34- and 36-inch B-Vent fireplaces include hand-painted logs artfully arranged on our more compact Contour Burner.

Keystone fireplaces come with matte black slat louvers (except flush front models), and operable curtain screens.

Our B-Vent fireplace features hem-bent seams that provide a better seal while eliminating dozens of screws and fasteners. The result is a lighter, more rigid box that's easier to install.

Keystone Series Features

Standard

- Millivolt and Direct Ignition Models
- Louvered and Flush Models
- Natural Gas (LP conversion available)
- Zero Clearance Certified
- Remote Control Options
- More Decorative Accessories Than Ever

Options & Accessories

Easily installed decorative accessories let you tailor your Keystone fireplace to your décor.

Choose louvers in four patterns – slat, arched, leaf, and mission – finished in matte black, hammered pewter or brushed stainless steel.

Matching door sets and frames complete the transformation from an attractive fireplace to a stunning focal point.

Operable bi-fold glass doors, trimmed in matte black, add an elegant touch.

Two styles of optional ceramic brick liners – Aged Brick and Herringbone – create the illusion of a masonry fireplace.

FBB4 automatic Blower with variable speed control may be used on Louvered Models.



Keystone hand-painted Ceramic Fiber Log Set (BVD34) on Contour Burner



Keystone 34 Deluxe Flush B-Vent Fireplace



Keystone 42 Premium Flush B-Vent Fireplace shown with optional Ceramic Aged Brick Liner

Outer Frames & Bottom Trim

Our metal three-piece outer frames let you transition from your fireplace to any adjoining surface – wooden mantel, tile, stone, or any noncombustible material. Choose from steel frames – with traditional crisp lines – or our new extruded aluminum frames – with a profile that combines gentle concaves with flat surfaces. Each is available in matte black, hammered pewter, and stainless steel finish.

Our bottom trim completes the fourth side of the color frame.

Extruded Aluminum Frames



Matte Black (Shown on Cherry Mantel)



Hammered Pewter (Shown on Oak Mantel)



Stainless Steel (Shown on White Mantel)

Frame with Barrier Screen



Rectangle Door Frame with Barrier Screen

Decorative Louvers – with screens







Decorative Louver Mission

Decorative Doors – *include handles*

Requires Rectangle Frame with Barrier Screen



Decorative Door Plain Rectangle

Bottom Trim

Bottom Trim

Decorative Accessories



Keystone 36 B-Vent Fireplace in White Profile Mantel, trimmed in Matte Black Decorative Frame, Mission Louvers and Custom Stone Surround

Keystone Series

Control Options

Choose from battery-operated or electric remote control and take charge of your Keystone fireplace from anywhere in the room, or opt for the simple wall switch.





FREC Electric Remote Control

FWS Wall Switch



FRBC Battery-operated Remote Control



Keystone 36 B-Vent Fireplace with optional Aged Brick Liner, Matte Black Extruded Trim, and Matte Black Slat Louvers in Custom Mantel

Keystone Series

History & Art Come Together

Empire Comfort Systems has manufactured safe, reliable gas-fired decorative appliances and heating systems since 1932. We take pride in our reputation for quality products, backed by the best sales, service, and distribution network in this industry. The White Mountain Hearth Series combines our proven technologies with exceptional artistry and craftsmanship to add beauty to any home.



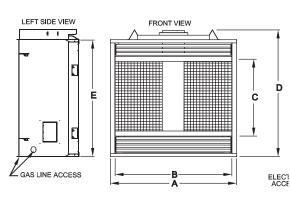
Keystone 42 B-Vent Fireplace under a Custom Mantelshelf with Stainless Steel Outer Trim, Mission Louvers and Bottom Strip

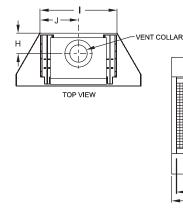
Keystone Fireplace Specifications

Model	A	в	С	D	E	F	G	н	I	J	Max Weight (lb.)	Input Btu	Vent Size (inches)
Keystone 34	37	34	22 7/8	35 5/8	32 3/4	14 7/8	6 3/8	5 7/8	24 1/2	12 1/4	110	21,000	4
Keystone 36	39	36	24 7/8	37 5/8	34 3/4	18 3/8	6 3/8	8 3/8	22 1/2	11 1/4	121	25,000	6
Keystone 42	43	40	24 7/8	37 5/8	34 3/4	18 3/8	6 3/8	6 3/8	26 1/2	13 1/4	134	30,000	6

Fireplace Specification Dimensions are in inches.

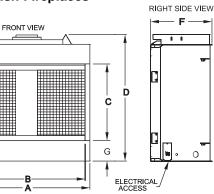
Louvered Fireplaces







_



Keystone Fireplace Framing Dimensions

Model	Framing Width	Framing Height	Framing Depth
Keystone 34	37 3/8	35 3/4	14 3/8
Keystone 36	39 3/8	37 3/4	17 7/8
Keystone 42	43 3/8	37 3/4	17 7/8

All Framing Dimensions are in inches.

Keystone Mantels – See Profile Mantels and Mantelshelves

For most installations, this B-Vent fireplace will be framed in behind a wall or in a chase.

Gas Inlet for Fireplace Models		Warranty			
Type of Gas (State on Order) Natural or LP		All parts carry a 3-year limited warranty.			
Iron Pipe Size (N.P.T.)	1/2-inch	Remote control systems carry a 1-year limited parts warranty.			
Ignition System	Standing Pilot/Piezo or Direct Ignition (120 V.A.C.)				

Empire Comfort Systems Inc. has manufactured safe, reliable gas-fired decorative appliances and heating systems since 1932. We take pride in our reputation for quality products, backed by the best sales, service, and distribution network in this industry. These fireplaces combine proven technologies with exceptional artistry and craftsmanship to enhance the ambiance of any home.



Empire Comfort Systems Inc. 918 Freeburg Ave. Belleville, IL 62220-2623 info@empirecomfort.com

WMH-00702 11/01/14

This appliance is design-certified to the ANSI standard by:

Member of the following industry associations:



The Empire Comfort Systems and White Mountain Hearth names and logos are registered U.S. trademarks.