Specifications MARQ42IN

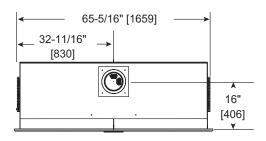
# **MAJESTIC**

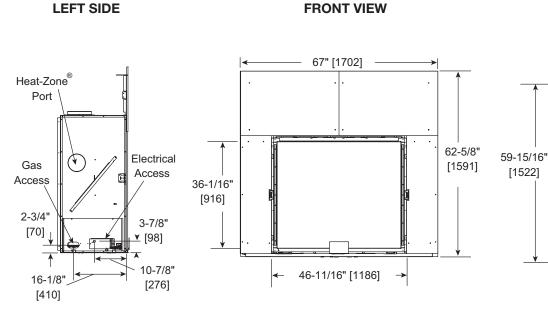
Please consult the manufacturer's installation manual for all details and requirements before making a final design layout decision.

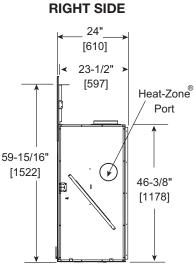
# MARQUIS II 42 Direct Vent Gas Fireplace

MODEL	HEIGHT		FRONT WIDTH		BACK WIDTH		DEPTH		GLASS SIZE
	Actual	Framing	Actual	Framing	Actual	Framing	Actual	Framing	44.7/0  00.4/40
MARQ42IN	62-5/8" [1591]	61" [1549]	67" [1702]		24" [610]	24" [610]	41-7/8" x 36-1/16" [1064 X 916]		

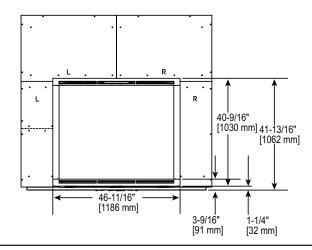
# **TOP VIEW**





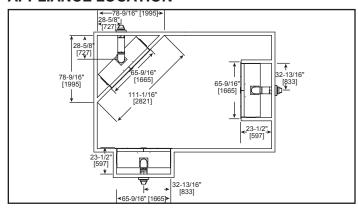


# **DECORATIVE FRONT**

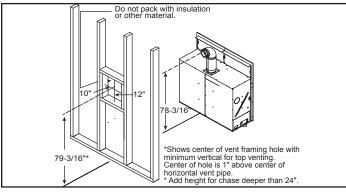


Specifications MARQ42IN

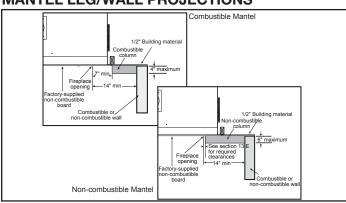
# APPLIANCE LOCATION



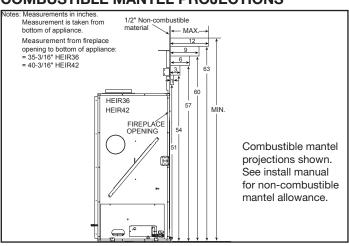
# **WALL PENETRATION**



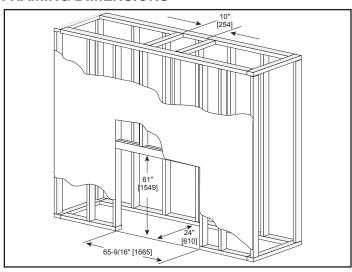
# MANTEL LEG/WALL PROJECTIONS



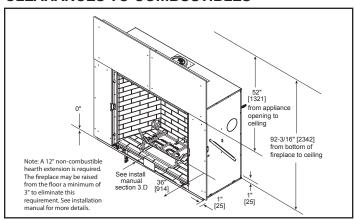
# **COMBUSTIBLE MANTEL PROJECTIONS**



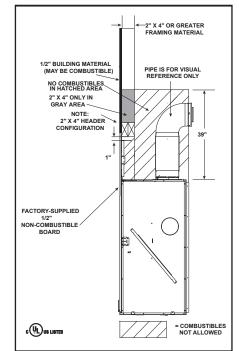
#### FRAMING DIMENSIONS



# **CLEARANCES TO COMBUSTIBLES**



### **NON-COMBUSTIBLE ZONE**



PRODUCT LISTING CODES					
US	ANSI Z21.88-2009				
CAN	CSA 2.33-2009				
C UL US LISTES	UL307B				

Product information provided is not complete and is subject to change without notice. Product installation must adhere strictly to instructions accompanying product to avoid risk of fire and potential injury.

