Specifications Dakota 42

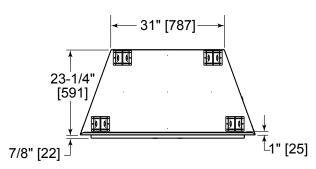


Please consult the manufacturer's installation manual for all details and requirements before making a final design layout decision.

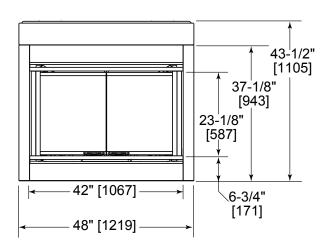
Dakota 42

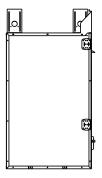
Outdoor Gas Fireplace

MODEL	FRONT WIDTH		BACK WIDTH		HEIGHT		DEPTH		VIEWING AREA
DAKOTA 42	Actual	Framing	Actual	Framing	Actual	Framing	Actual	Framing	- 42 x 23-1/8
	48	49	31	49	43-1/2	43-7/8	23-1/4	24-1/8	

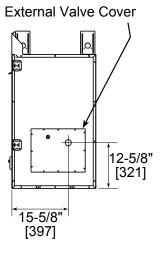


TOP VIEW





FRONT VIEW



LEFT SIDE VIEW

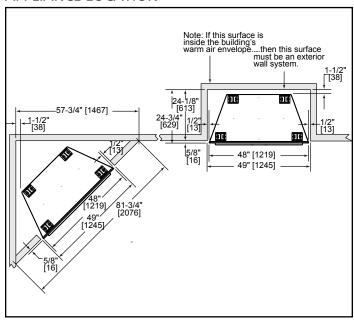
RIGHT SIDE VIEW

Specifications Dakota 42

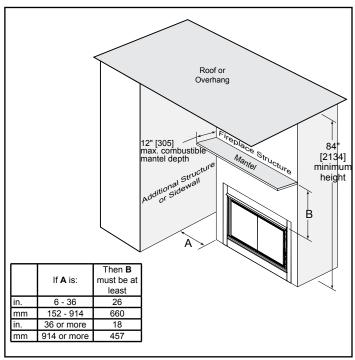
MINIMUM FIREPLACE CLEARANCES

AREA	TO COMBUSTIBLES (in inches)
CLEARANCE TO CEILING	84
COMBUSTIBLE/NON-COMBUSTIBLE FLOOR	0
FRONT OF APPLIANCE	36

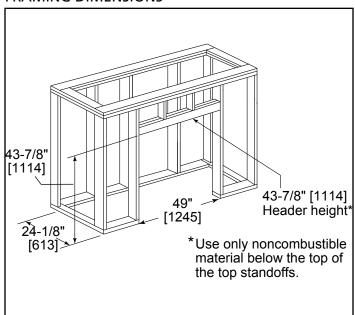
APPLIANCE LOCATION



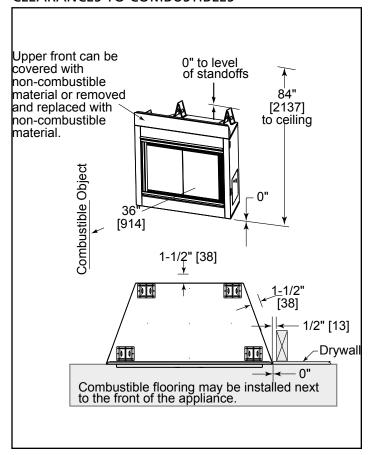
MANTEL PROJECTIONS



FRAMING DIMENSIONS



CLEARANCES TO COMBUSTIBLES



PRODUCT LISTING CODES		
US	ANSI Z21.50-2003	
CAN	CSA2.22-M2003	

Product information provided is not complete and is subject to change without notice. Product installation must adhere strictly to instructions accompanying product to avoid risk of fire and potential injury.

Additional information can be found online at www.fireplaces.com



