Specifications Lanai

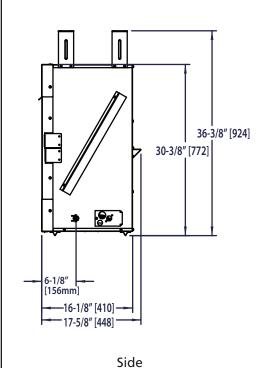


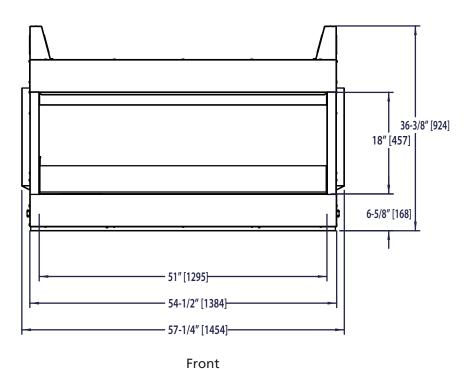
Please consult the manufacturer's installation manual for all details and requirements before making a final design layout decision.

Lanai

Outdoor Gas Fireplace

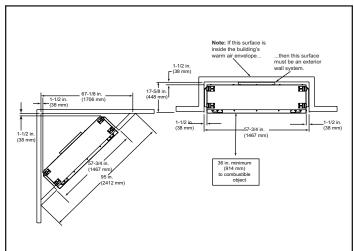
MODEL	FRONT WIDTH		BACK WIDTH		HEIGHT		DEPTH		VIEWING AREA
ODLANAIG-51	Actual	Framing	Actual	Framing	Actual	Framing	Actual	Framing	51" x 18" [1295 x 457]
	57-1/4" [1454]	57-3/4" [1467]	57-1/4" [1454]	57-3/4" [1467]	36-3/8" [924]	39-1/2" [1003]	17-5/8" [448]	17-5/8" [448]	





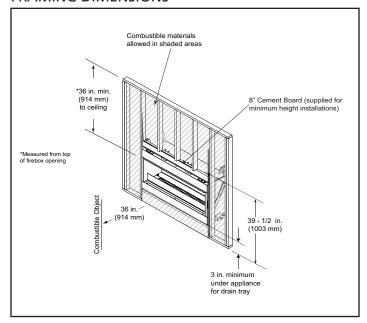
Specifications Lanai

APPLIANCE LOCATION

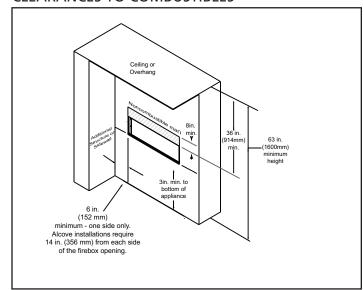


MANTEL PROJECTIONS Firebox Opening

FRAMING DIMENSIONS



CLEARANCES TO COMBUSTIBLES



PRODUCT LISTING CODES				
US	ANSI Z21.97-2014			
CAN	CSA 2.41-2014			

Product information provided is not complete and is subject to change without notice. Product installation must adhere strictly to instructions accompanying product to avoid risk of fire and potential injury.

Additional information can be found online at www.fireplaces.com

Phone: 888-427-3973