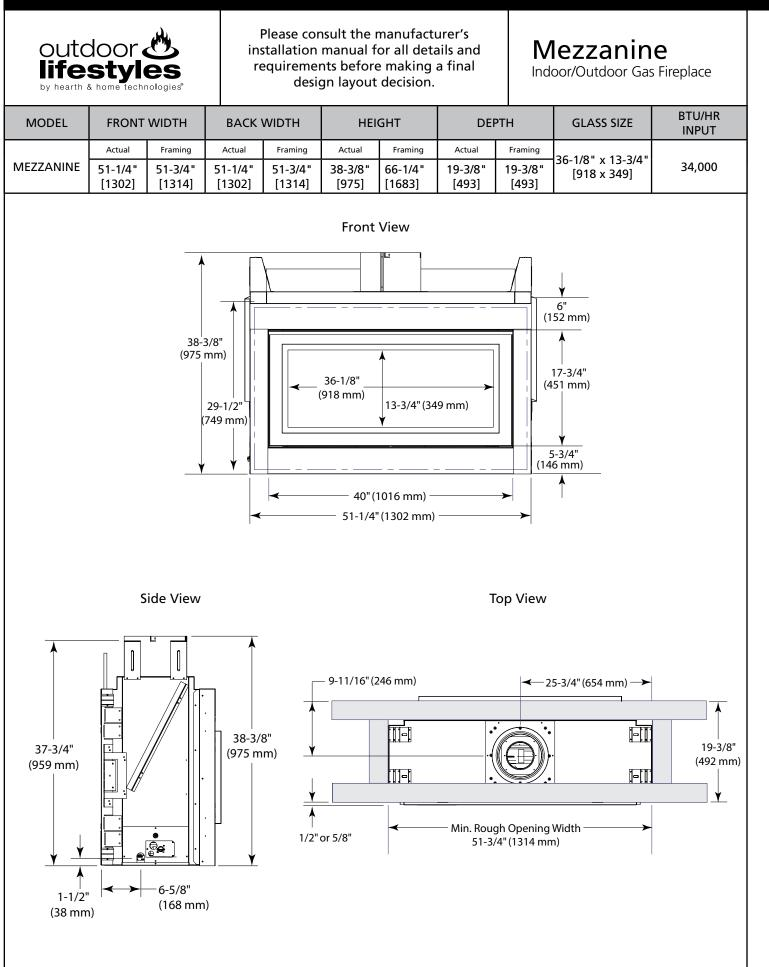
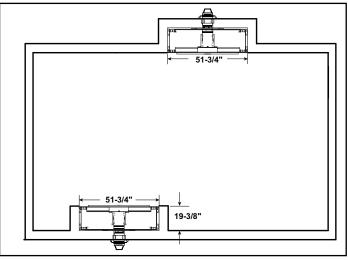
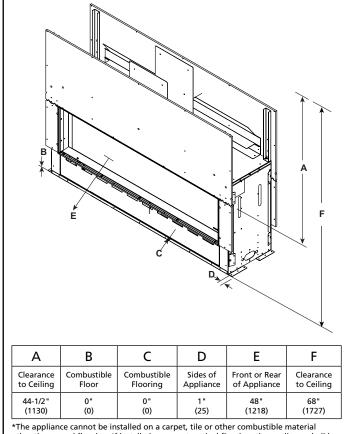
Specifications



APPLIANCE LOCATION

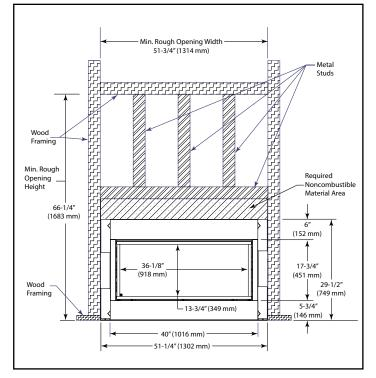


CLEARANCES TO COMBUSTIBLES

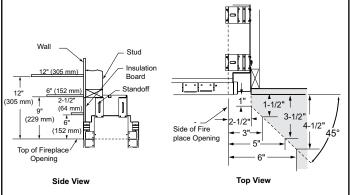


*The appliance cannot be installed on a carpet, tile or other combustible material other than wood flooring. If installed on carpet or vinyl flooring, the appliance shall be installed on a metal, wood or noncombustible material panel extending the full width and depth of the appliance.

FRAMING DIMENSIONS



MANTEL PROJECTIONS



Note: The combustible area above the facing must not protrude more than 3/4 " from the facing. If it does, it is considered a mantel and must meet the mantel requirements listed in installation manual.

PRODUCT LISTING CODES	
US	ANSI Z21.50-2014
CAN	CSA 2.22-2014

Product information provided is not complete and is subject to change without notice. Product installation must adhere strictly to instructions accompanying product to avoid risk of fire and potential injury.

Additional information can be found online at www.fireplaces.com



